





The study of logistic issues of Ukrainian iron & steel companies amid the war

GMK Center

Ukrainian based think-tank and consulting company with the focus on industrial sectors, such as iron and steel, oil and gas, fertilizers, cement, etc. Established in 2018. Staff number – 15 employees.

Our areas of expertise are global issues that are relevant for businesses anywhere in the world. This allows us to be active internationally and cover a wide range of industrial sectors.

Our expertise:

- Market studies and global trends
- Impact analysis, analysis of regulatory documents
- Modelling and business valuation
- Global trade issues
- Concept of reforms and policy papers
- Decarbonization and green energy transition issues
- Sustainability, ESG activities and reporting

We are ready to solve the most complex and non-standard tasks, delve deeply into the essence of issues, and provide comprehensive services. We are ready to involve and count on the support of our partners.

Our partners:



World Steel Dynamics – is the world's leading steel information service



Horst Wiesinger Consulting — is a consulting company providing expert knowledge and experience in the iron and steel industry

Our expertise was appreciated by the largest Ukrainian industrial companies and global consulting companies. For four years we have earned trust.

Our clients:















We love what we do. Our studies are breakthrough, generating new ideas, helping to make decisions, creating a basis for discussion.

Our latest projects:

Impact of the Carbon border adjustment on Ukrainian exports

The use of coal combustion products in road construction. European experience and opportunities for Ukraine

"Green" industrial policy – the formula for Ukraine

Impact of global trade restrictions on Ukrainian steel export

Study of the best practices in ESG reporting in 2020-2021

Economy during the war: how the Ukrainian business works

Study of disruptions in global supply chains due to Russian invasion to Ukraine

Investment outlook of iron & steel companies of Ukraine

M&A Outlook in global iron & steel indistry

GMK Center continues to work from the first days of the war.
We actively cover the issues of industrial sectors during the war, participate in the issues of adapting the work of companies to the war conditions and provide recommendations on the development of incentive policies. We are ready to actively engage for the benefit of our clients, our country and the world community.

Please contact us

Stanislav Zinchenko CEO of GMK Center +380 67 402 6727 s.zinchenko@gmk.center



INTRODUCTION

Dear friends,

I am proud to be a part of the Ukrainian iron & steel industry, which is the focus of the consulting company GMK Center. Resilience and dedication showed up in every Ukrainian after the start of the Russian invasion on February 24th. The Ukrainian iron & steel industry continues to operate and support communities, suffered people and defenders of Ukraine despite the number of challenges. Logistics is one of the main ones.

The blocked Black Sea ports, the overloaded railway limited the export and output volumes of steelmakers and iron ore companies, complicated the import of raw materials. Only the hostilities had a greater impact on the steel sector than logistics.

At various international events or in communication with clients, I get asked the same questions. How do companies export their products? What is the real potential of Ukrainian exports? Have the logistics issues been resolved?

GMK Center has prepared this study to show how companies have been able to cope with the challenges, what is the situation with export logistics today, what logistics decisions are being made, whether there are positive developments in overcoming logistics challenges.



Stanislav Zinchenko CEO of GMK Center

gmk.center 3

CONTENTS

- **SUMMARY**
- **INTRODUCTION:** LOGISTIC ISSUES BECAME THE MOST IMPACTING ON IRON & STEEL SECTOR
- 08 RAILWAY TRANSPORT: PROBLEMS CALMED DOWN FOR A WHILE
- **SEA TRANSPORT:** UKRAINIAN SEAPORTS CAN'T BE REP<u>LACED BY EU PORTS</u>
- **ROAD TRANSPORT:** TRUCKS CONTINUE TO DELIVER HVA
- **INFOGRAPHICS:** ECONOMIC IMPACT OF IRON & STEEL INDUSTRY OF UKRAINE IN 2020-2021
- **INFOGRAPHICS:** IRON & STEEL EXPORT FROM UKRAINE AFTER 8 MONTHS OF THE WAR, ths tons
- **CONTACTS**



SUMMARY

Ukrainian iron & steel industry has been significantly affected by the blockade of the Black Sea by the russian navy, as maritime transport was the main route for export. Share of sea transport in export of iron ore was 60% pre-war, pig iron & steel – 80%.

With the start of the war the entire volume of exports of goods from Ukraine began to be sent to Europe. Iron & steel products are transported to the EU by railway (55% as of October 2022) and by sea from Izmail port (45%). At the beginning of the war, the share of the railway shipments was higher.

Railway transportation is possible through 13 railway border crossings with European countries: Poland, Slovakia, Hungary, Romania and through Moldova to Romania. Poland and Romania are transit hubs for Ukrainian products, that are sent from seaports of Constanta, Gdansk, Szczecin and other. Also, through Slovakia, Ukrainian iron & steel products continue their journey by rail to the Czechia and Austria.

Five crossings are the most actively used for the export of iron & steel products: Chop-Cierna and Uzhgorod to Slovakia, Izov and Mostyska-2 – to Poland, Batevo – to Hungary. In total, they account for 94% of exports by railway.

The peak pressure on the Ukrainian railway system was in April-May. At that time, grain cargoes began to be actively transported to the EU. The total maximum shipped volume of all cargoes was about 3 mln tons in April.

With the growth of traffic volumes at the border, the queue of wagons began to grow, reaching its peak in June - more than 40 thousand wagons. The wagons were piling up and queue delays were up to 60 days during that period, according to local steel companies.

The bottleneck was at the border crossings, and the main problem was the different gauges in Ukraine and Europe. According to the National railway operator Ukrzaliznytsya (UZ) the main reason of queues at the border was the inability to accept the required amount of cargo from the EU railway companies. Queues of wagons at European ports that don't have enough free capacities to process declared volume of cargoes from Ukraine, deficit of wagons from European railway carriers, limited capacity of certain rail sections of European railways, duplicate control procedures in Ukraine and European countries are among the impacting factors.

The total nominal capacity of all border crossings is more than 3,400 wagons per day, according to UZ. We estimate actual capacity in 1,800 wagons per day, as the maximum achieved daily traffic processed, that accounts all limiting factors. It also

means that the maximum volume of transportation to European countries by railway is about 3.0 million tons per month. It's the current export potential from Ukraine to Europe.


UZ introduced 16 conventions for the transportation of iron & steel products from May to September 2022 in order to ease queues at the border. Also, UZ has raised railway cargo tariffs by 70% since July 1, 2022.

Ukrainian iron & steel companies report 330% growth in railway transportation costs to Europe, compared to pre-war. Along with the deterioration of the market situation, the growth of transportation costs led to the losses of the iron ore business with a further stop of a number of facilities. As a result, the volume of iron ore traffic through the border crossings to European countries decreased by 2.5 times in September compared to the maximum in April.

The decrease in the volume of railway traffic has improved the situation with the utilization of border crossings. Delay time at the border has decreased to 11 days. As of November, total Ukrainian iron & steel products are delivered to European customers in 18 days, according to the companies.







Reducing of delays at border crossings is the result of a decline in traffic volume. The export potential from Ukraine via railway has not changed during the war. The potential for traffic growth from the level of September is about 1 million tons.

The problem of throughput capacity at the border will rise again with the improvement of the situation on global commodity markets and increasing demand for railway transportations.

Blocked seaports lead to significant exports losses in iron & steel industry of Ukraine. According to our estimations, monthly value of such losses reaches \$420 mln. Monthly Ukraine could not produce and export 1.3 mln tons of iron ore, 151 ths tons of pig iron, 192 ths tons of semifinished products and 218 ths tons of finished steel products.

Ukrainian iron & steel companies exporters had to redirect cargo flows to EU seaports, in particularly in Romania (Constanta), Bulgaria (Burgas), Poland (Gdynia, Gdansk, Szczecin, Swinoujscie), Croatia (Rijeka, Ploce), Germany (Hamburg, Bremerhaven, Bremen). As a result, average distance to dispatch port for Ukrainian exporters increased by five times and shipping costs to port of destination raised by 3-4 times in average.

Izmail (Danube port in Ukraine) became the main route for exports of iron & steel products: 45% of iron & steel products are exported through this port in October 2022. The main shipment destinations from Izmail are port of Constanta, Burgas (Bulgaria) and transportation along the Danube.

Constanta is the main seaport for Ukrainian iron & steel exports now. Polish seaports were used in test export shipments from Ukraine. In general, EU seaports has relatively small capacities. They cannot handle all Ukrainian cargo, that is why railcars stay in queue at Ukraine-EU borders. In fact, EU seaports cannot replace Ukrainian ones. Since the beginning of the war, Ukraine decreased monthly iron & steel exports through seaports by 79%.

"Grain deal", signed in July 2022, unblocked the export of grain and other food products from three Ukrainian ports: Odessa, Chornomorsk, Pivdennyi. It allowed Ukraine to export 11 million tons of food through ports. "Grain agreement" limited the flow of grains cargo to the railway, so Ukraine prevented the total collapse of the transport system.

Road transport is not widely used for shipment of iron & steel products. It allows the transportation of relatively small batches of high value-added products. Currently, automobile checkpoints are operating at the borders with Poland, Hungary, Slovakia, Romania, and Moldova (with the exception of the so-called Transnistrian Republic).

Most of the cargo goes through Poland since this country is a transit point for delivery to most countries in northern and western Europe. Trucks stay at checkpoints for 2 to 5 days, and the average delivery time to EU countries is 8-12 days. Since the beginning of the war transportation costs by road almost doubled.

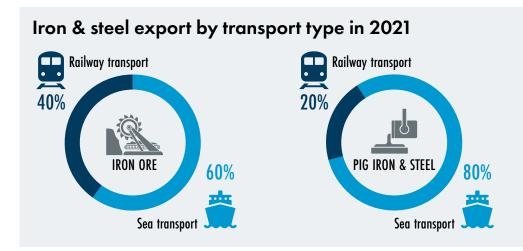
The main problems of companies using road transport to export their products refer to lack of carriers providing logistics services. Number of carriers significantly decreased and not all carriers agree to send a car for loading if enterprise-shipper are located near area of active hostilities.

All opportunities for Ukraine to increase production and export of iron & steel products are associated with access to ports. Even during the war 60% of iron & steel products from Ukraine is shipped to end customers by sea. EU seaports do not have free capacities to handle all Ukrainian cargo. So rising output and utilization of Ukrainian iron & steel companies, restart idled facilities, growth of exports are possible only with unblocking of Ukrainian Black Sea seaports.

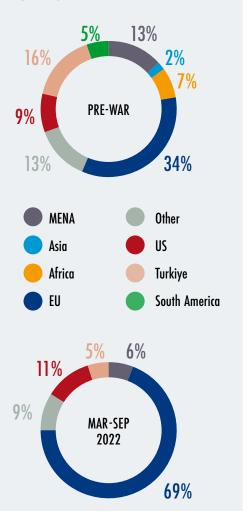
INTRODUCTION:

Logistic issues became the most impacting on iron & steel sector

The iron & steel industry is the backbone of the Ukrainian economy and accounted for about 10% of GDP and 33% of exports before the russian invasion. Domestic iron & steel industry is export-oriented and has been significantly affected by the blockade of the Black Sea by the russian navy, as maritime transport was the main route for export. In fact, this meant that almost all exports were possible only by railway, which led to overloads and delays in delivery.



Pig iron & steel export by region



Another major impact is the change in the exports flows. The supply of iron ore to China has become impossible, as well as pig iron to the United States, Italy or Turkey. The entire volume of exports was redirected to the EU, both to end customers and for transit. The share of the EU countries in the export of pig iron and steel increased from 34% to 69% in April-September 2022. In the supply of iron ore, all 100% of exports fall on European countries, although before the war – only 45%.

As we see, Ukrainian companies were able to adapt. Poland, Romania and Slovakia became the main directions for export. These countries are used as transit hubs for further shipping by sea or railway. Therefore, we can see Ukrainian pig iron in the US or other regions. This is the result of a certain change in the situation in the last few months. Export routes have changed, delays at the railway border crossings to European countries have been reduced.



gmk.center

RAILWAY TRANSPORT:

Problems calmed down for a while

Railway transportation is possible through 13 railway border crossings with European countries. These border crossings provide export to Poland, Slovakia, Hungary and Romania, as well as through Moldova to Romania, totaled 55% of iron & steel export in October 2022.

But the geography of exports is wider that these countries only. Poland and Romania are transit hubs for Ukrainian products, that are sent from seaports of Constanta, Gdansk, Szczecin and other. Also, through Slovakia, Ukrainian iron & steel products continue their journey by rail to the Czechia and Austria.

Five crossings are the most actively

The map of railway border crossings

used for the export of iron & steel products: Chop-Cierna and Uzhgorod to Slovakia, Izov and Mostyska-2 – to Poland, Batevo – to Hungary. In total, they account for 94% of exports by railway. The direction to Slovakia is the main one, since the integrated plants of Slovakia (US Steel Kosice), Czechia (Liberty Ostrava, Trinecke Zelezarny) and Austria (Voestalpine plants in Linz and Donawitz) are supplied with iron ore through it.

We estimate the share of railway transport in exports to end consumer at 40% as of October 2022, given that part of cargoes, exported by rail and delivered to the end customer by sea through European ports.



The most used border

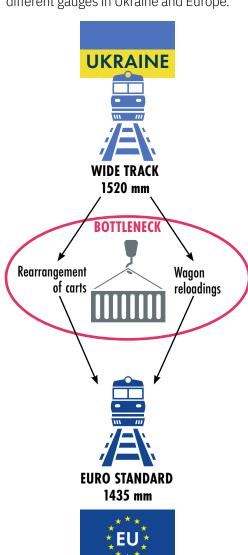
exports from Ukraine,

crossings for iron & steel

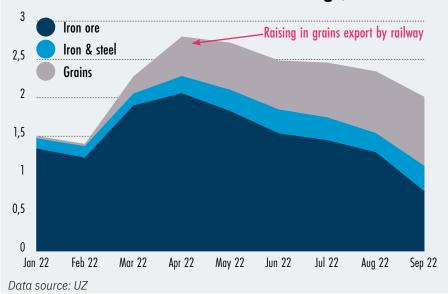


The only provider of railway cargo transport services in Ukraine is Ukrzaliznytsya (UZ). Railway transport was traditional for iron ore export to EU and rarely used for exports of other products. The share of iron ore in exports by railway before the war was 80-85%. With the start of the war the major volume of exports of goods from Ukraine began to be sent to Europe by rail. Problems arose. The peak pressure on the Ukrainian railway system was in April-May. At that time, grain cargoes began to be actively transported to the EU. Logistic constraints have become an important factor limiting the output of the Ukrainian iron & steel industry in April-May 2022.

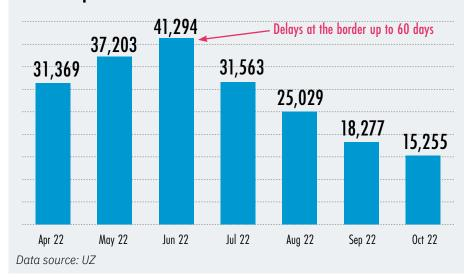
With the growth of traffic volumes at the border, the queue of wagons began to grow, reaching its peak in June - more than 40 thousand wagons. The wagons were piling up and queue delays were up to 60 days during that period, according to local steel companies. The problem was not UZ's ability to transport cargoes. The bottleneck was at the border crossings, and the main problem was the different gauges in Ukraine and Europe.



The volume of railway transportation from Ukraine to the EU via Western border crossings, mln tons



Number of wagons in queue on border crossings to European countries



In the Ukrainian railway system, the gauge is wider than in Europe - 1520 mm vs 1435 mm. For transportation, it means moving wagons to new carts or reloading of cargo. The exception is the direction of Chop-Kosice (Slovakia), where the gauge meets the standard of Ukraine. A large integrated US Steel Kosice plant is located in Kosice, where iron ore from Ukraine was actively exported.

The number of wagon carts owned by UZ was 300 pieces at the beginning of the war and has been increased by 10 times to 2,900 as of August 2022. But half of the entire fleet of wagon carts is available only at the Vadul-Siret point to the direction of Romania for the port of Constanta. Therefore, the problem with lack of wagon carts remains.

2,900

number of wagon carts for the European gauge standard in UZ ownership as of August 2022

3,400 wagons per day

nominal capacity of railway border crossings with European countries, according to UZ The lack of reloading capacity is also a bottleneck, which limits the transport capabilities of border crossings. The total nominal capacity of all UZ border crossings is more than 3,400 wagons per day. But actual capacity amounts to 1,800 wagons per day, taking into account the deficit in reloading, as well as restrictions on the European side of the border. Exactly 1,800 wagons is the maximum processed delivery reached in June against the backdrop of a sharp increase in the queue at the border.

It also means that the maximum volume of transportation to European countries by railway is about 3.0 million tons per month. It's the current export potential from Ukraine to Europe.

The current capacity of railway border crossings is limited by a number of factors. The inability to accept the required amount of cargo from the EU railway companies is the main one, according to UZ.

Factors that reduce the nominal capacity of railway border crossings:

 Queues of wagons at European ports that don't have enough free

- capacities to process declared volume of cargoes from Ukraine
- Deficit of wagons from European railway carriers
- Lack of reloading capacity at the border
- Limited capacity of certain rail sections of European railways
- Duplicate control procedures in Ukraine and European countries.

Queues at the border could paralyze the work of UZ in summer months. The company's first response was to introduce transport conventions. The conventions provided for a ban on transportation for individual companies, cargo, border crossings. UZ introduced 16 conventions for the transportation of iron & steel products from May to September 2022, 7 conventions - in the direction of the border crossings with European countries. Two of them are in place as of November 2022. The conventions affected shipments of iron ore, stronger than other cargoes, as iron ore was the most massive cargo.

The practice of conventions did not affect the volume of supplies, companies found another routes. But

3.0 mln tons

the maximum possible volume of railway transportations through the border crossings with European countries, according to GMK Center calculations

conventions had significant impact on business as they increased the uncertainty of delivery times. It negatively affected the relationship between steelmakers and customers and raised transportation costs. Therefore, Ukrainian companies were forced to maintain increased inventories in Europe. Sometimes delays in delivery times led to the loss of contracted volumes.

Another response of UZ was a record increase in transportation tariffs. From July 1, 2022, tariffs have been increased by 70%. This measure was tough for iron ore companies. Transportation costs for exports have risen by more than 3 times compared to pre-war, according to steel companies. These estimates include both tariff increases and increased shipping times.

Along with the deterioration of the market situation, the growth of transportation costs led to the losses of the iron ore business with a further stop of a number of facilities. As a result, the volume of iron ore traffic through the border crossings to European countries decreased by 2.5 times in September compared to the maximum in April. The share of iron ore in exports by railway dropped to 39% in September. At the same time, the growth in transportation costs did not have a significant impact on the volume of exports of iron & steel.

The decrease in the volume of railway traffic has improved the situation with the utilization of border crossings. The level of utilization as of October does

Nominal and actual capacity of railway border crossings, number of wagons per day


Countries	Cross-border point	Nominal capacity*	Actual capacity**
Poland	Yagodyn	200	152
	Izov	600	402
	Rava-Ruska	150	n/a
	Mostyska-2	306	1 <i>7</i> 5
Romania	Vadul-Siret	180	136
	Dyakovo	120	67
# Slovakia	Chop-Cierna	490	294
	Uzhgorod	500	102
Hungary	Chop-Zahony	30	n/a
	Batevo	420	191
Moldova	Sokyryany	86	n/a
	Mogilev-Podilskyi	140	57
Romania/	Reni	200	n/a
M oldova			
	TOTAL	3,422	1,800

^{*} UZ data

+330%

growth of transportation costs for the export of iron ore from Ukraine by rail in February-October 2022

^{**} Maximum achieved daily traffic, GMK Center estimations



not exceed 90%, and the delay time at the border has decreased to 11 days. As of November, total Ukrainian iron & steel products are delivered to European customers in 18 days, according to the companies.

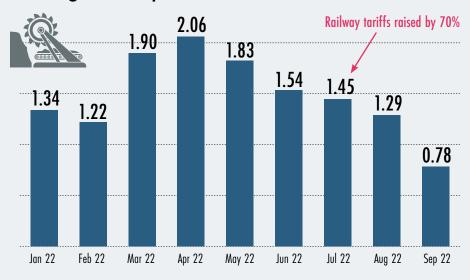
But even today, the level of utilization of some crossings is close to critical. This is especially true for points that are most used for iron & steel transportation. For example, utilization of Izov and Chop-Cierna is close to 90%. The delay on the last one is 21 days.

UZ notes the problem of uneven loading of border crossings. As we indicated earlier, the direction to Slovakia is the main and busiest, while the crossings to Poland are relatively free of queues.

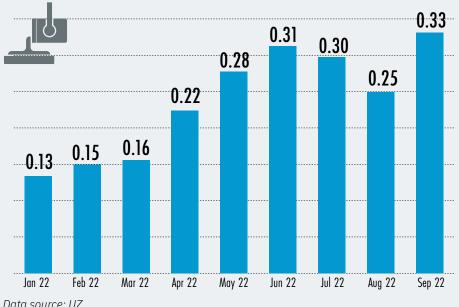
It should be taken into account that the decreasing of delays at border crossings was not achieved due to the expansion of capacities. We do not have specific information about investment projects for the construction of reloading complexes. The same is true in terms of expanding the infrastructure of the European partners. The corresponding investment projects do not find support, since their future demand is not guaranteed.

average shipping time for iron & steel products from Ukraine to the EU countries by rail, as of November 2022

Transportation of iron ore through the border crossings to European countries, mln tons



Transportation of pig iron and steel products through the crossings to European countries, mln tons



Data source: UZ

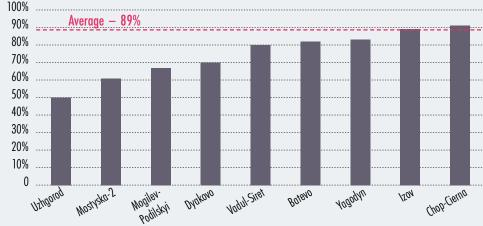
11

So, decreasing of delays at border crossings is the result of a decline in traffic volume. It happened for two reasons: economic, due to deteriorating market conditions, as well as the «grain deal», which allows the export of grain from the Ukrainian Black Sea ports.

In other words, the export potential from Ukraine through the Western border crossings has not changed and is about 3.0 mln tons. Ukrainian business does not expect changes in this regard. The potential for traffic growth from the level of September is about 1 million tons.


With the improvement of the situation on global commodity markets, the demand for railway transportations will increase. The problem of throughput capacity of border crossings and reloading complexes will rise again.

Level of utilization of border crossings as of October 2022*



Average delay at border crossings as of October 2022, days





SEA TRANSPORT:

Ukrainian seaports can't be replaced by EU ports

There were 13 operating seaports in Ukraine in 2021, excluding ports in Crimea. Before the war Ukrainian seaports were the main logistics hub for exports. Export by sea ensured low logistics costs and competitiveness of Ukrainian products on the global market. Seaports were the basis for Ukrainian export potential. Iron & steel sector exported more than 60% of products through seaports. Almost all pig iron was exported from Ukraine by sea transport. Seaports were implementing investment projects focused on the construction of new terminals and expansion of transshipment capacities. However, these projects were interrupted by the war.

Ukrainian seaports transshipped 44.8 mln tons of cargoes related to iron & steel industry last year. The biggest seaport in terms of cargo transshipments was Pivdennyi – it handled 27.4 mln tons of iron & steel cargoes in 2021, including 26.6 mln tons of iron ore.



Pig iron was shipped from Mykolaiv (1.2 mln tons in 2021), Odessa (0.7 mln tons), Mariupol (0.6 mln tons), Pivdennyi (0.5 mln tons). The biggest exports of finished steel products were registered from Odessa (3.6 mln tons), Mykolaiv (1.7 mln tons), Mariupol (1.6 mln tons).

Since the beginning of the war

Ukrainian seaports have been closed due to mine danger, as well as because of the threat from the Black Sea Fleet of the Russian Federation. At the beginning of the war, shelling of ships and even cases of their capture by the Russian armed forces were recorded.

As for now only Danube ports



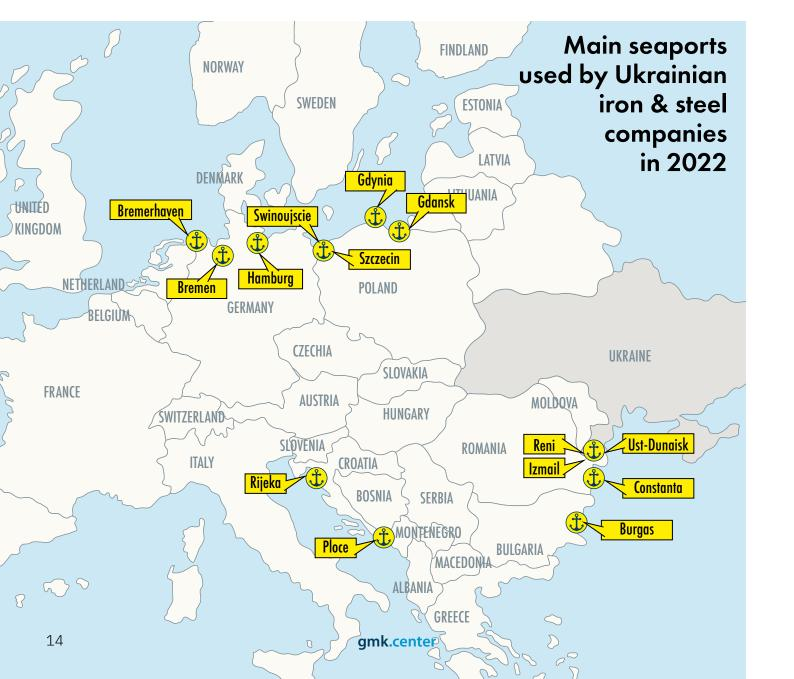


continue to operate in Ukraine. These ports have relatively small capacities. Before the war Danube ports handled about 6% of iron & steel exports only. So now Danube ports cannot solve all logistical problems.

During the war Ukrainian exporters

had to redirect cargo flows to EU seaports, in particularly in Romania (Constanta), Bulgaria (Burgas), Poland (Gdynia, Gdansk, Szczecin, Swinoujscie), Croatia (Rijeka, Ploce), Germany (Hamburg, Bremerhaven, Bremen). As a result, average distance to dispatch port for Ukrainian exporters increased 5 times and shipping costs to port of destination raised 3-4 times in average. Monthly iron & steel exports from Ukraine through seaports decreased by 79%.

Before the war, the Danube ports did not cover any significant share





of the total Ukrainian port cargo turnover. Share of Danube ports in total Ukraine's cargo shipment in 2018-2021 was 2.5-4.2%, or 4-6 million tons of cargo, from which iron & steel products – 3 mln tons. These ports were used by a rather narrow list of shippers, when it was necessary to deliver goods to customers along the Danube. Iron & steel companies mainly used Izmail port, which handled 2.5 mln tons of iron ore and 0.2 mln tons of finished steel products in 2021.

During the war Danube ports were forced to partially reorient their work to coastal navigation for offshore transshipment in the port of Constanta (Romania). Now Izmail is the main route for exports of iron & steel products: 45% of iron & steel products are exported through this port in October 2022. The main shipment destinations from Izmail are port of Constanta, Burgas (Bulgaria) and transportation along

the Danube towards Austria (for iron ore).


Total capacities of Danube ports amount to 20.5 mln tons of cargoes. In reality, they cannot be fully used for the following reasons: limitations in existing infrastructure, insufficient depths, slow navigation on the Romanian side, often low water in the Danube.

The Ministry of Infrastructure intends to increase the annual throughput of ports up to 25 million tons of cargo. To achieve this goal, it is necessary to modernize the port infrastructure, build new terminals, carry out dredging, modernize the railway infrastructure, build new ships, and repair the existing fleet. Investments for the implementation of this project are estimated at **\$200 mln**.

It is also possible to use the Danube ports for transporting products upstream the Danube. In October 2022 Ukrainian Danube Shipping

Company sent the first barge caravan with iron cargoes from Izmail to the Middle Danube. But we understand that throughput capacities of this route are also limited. Ukrainian Danube Shipping Company has already increased number of ships and doubled shipments. But it is insufficient to solve problems of export logistics.

After the beginning of the war, Constanta became one of the main ports for Ukrainian exports. Ukrainian goods arrive in Constanta by road, rail and barge from the Ukrainian Danube ports of Reni and Izmail. Export of iron ore through the port of Constanta began in May 2022. Logistics are complicated by problems with the railway infrastructure and low water level on the Danube after several weeks of drought, which prevented barges from taking their full loads. To solve problems with Constanta's infrastructure,



gmk.center 15

River logistics through Danube



200 ths tons

of cargo were shipped by Ukrainian Danube Shipping Company in June 2022, it is twice more than in March 2022 Romanian government approved 4-year investment plan. It provides \$39 mln for the modernization of roads and the railway.

Romania also repaired broad gauge railway line between the village of Giurgiulesti (Moldova) and Romanian port of Galati. Thanks to this route, Ukraine can ship and receive cargo through Moldova and the port of Galati without transferring railcars to narrow wheelsets. The advantage of the Galati port is the ability to load both river and sea vessels.

Polish seaports were used in test

Constanta and Galati – ports in Romania



800 ths ton:

of iron ore from Ukraine were handled in the Port of Constanta in May-July 2022

\$39_{mln}

were allocated by Romanian government into modernization of Constanta



Seaports in Poland



100 mln tons

annual handling capacities of Polish seaports

+29.9_{% y/y}

transshipment of iron ore in the port complex Szczecin- Swinoujscie

export shipments from Ukraine. For example, in May 2022 Ukraine exported test batch of iron ore through the port of Swinoujscie. Gdansk opened internet form, with which Ukrainian companies can submit requests for the possibility of exporting or importing goods. At the same time, we know that in 2021 Polish ports handled 113 mln tons of cargo. So, their capacities were fully used.

According to some market estimations, Constanta and Polish seaports (Szczecin-Swinoujscie, Gdansk, Gdynia) have approximately 20-30 mln t of free handling capacities. It is not sufficient to restore pre-war exports from Ukraine: in 2021 Ukrainian seaports handled 118 mln t of cargo.

Certain hopes were associated with deliveries through the ports of Lithuania, in particular Klaipeda. However, they did not materialize. To deliver railcars to Lithuania through Poland, rail bogies will

have to be changed twice, because Poland has narrow rail track and Lithuania – wide one.

There are two possible solutions to the problem: construction of wide rail track in Poland to connect borders of Ukraine and Lithuania and creation of a platform for setting railcars on narrow bogies in Lithuania. Poland does not want to build 300 km of wide rail track, while Lithuania did not construct necessary platform.

In general, we see that EU seaports has relatively small capacities. According to market opinions, they do not have potential to handle Ukrainian exports. EU seaports do not have enough free capacities, they can not handle all Ukrainian cargo, that is why railcars stay in queue at Ukraine-EU borders.

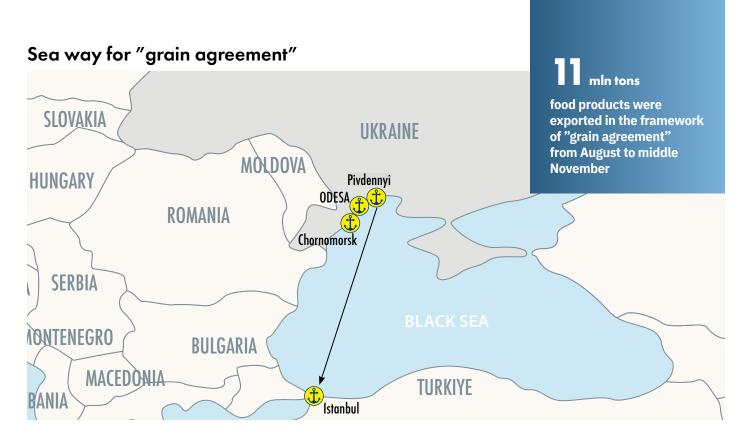
On July 22, 2022, Ukraine signed so called "grain agreement" with UN and Tukiye. Russia signed a mirror agreement with the UN and Turkiye.

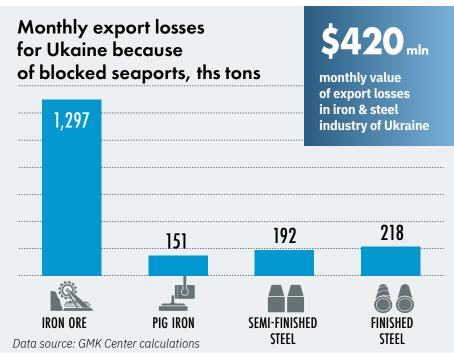
This action allowed unblocking the export of grain and other food products from three Ukrainian ports: Odessa, Chornomorsk, Pivdennyi. Thanks to the grain agreement, Ukraine was able to export 11 million tons of food through ports. On November 17, 2022 "grain" agreement was extended till March 2023.

If we look at shipment statistics, the grain deal did not free up the railway capacity for iron & steel cargo. Iron ore shipment decreased due to worsening market conditions in the EU. At the same time grain cargo shipment by rail peaked in September 2022 after harvest. Grain deal limited the flow of food cargo to the railway – it allows Ukraine to prevent the total collapse of the transport system.

During the war maximum rail transportation to EU was recorded in April-May 2022 – 3 mln tons per month. If we take that as a maximum of possibilities, then








today after grain agreement we have a potential for transporting about 1 million tons of cargo.

In fact, even during the war, most of the iron & steel cargo is exported through ports. About 60% of iron & steel products from Ukraine is shipped to end customers by sea. But all opportunities for Ukraine to increase production and export of iron & steel products are associated with access to ports. EU seaports are not able to handle additional cargo from Ukraine, so, unfortunately, Ukraine do not have possibility to increase iron & steel production now. Development of the industry, the restart of idled facilities (for example, blast furnaces or iron ore mines) is possible only if Ukrainian ports are unblocked.



18

Trucks continue to deliver HVA

ROAD TRANSPORT:

Before the war road transport was not widely used for shipment of iron & steel products. Road transport allows the transportation of relatively small batches of high value-added products (HVA) such as seamless pipes or stainless products. Most of the checkpoints were closed after the start of the war. Currently, automobile crossings are operating at the borders with Poland, Hungary, Slovakia, Romania, and Moldova (with the exception of the so-called Transnistrian Republic).

For export, next checkpoints are mainly used: Yagodin – Dorogusk (Poland), Rava-Ruska – Hrebenne (Poland), Krakivets – Korchova (Poland), Sheghini – Medyka (Poland), Chop (Tysa) – Zahon (Hungary), Uzhgorod - Vyshne-Neemetske (Slovakia).

Map of car border checkpoints in Ukraine (as of November 16, 2022)

ІВАНО-ФРАНКІВСЬКА

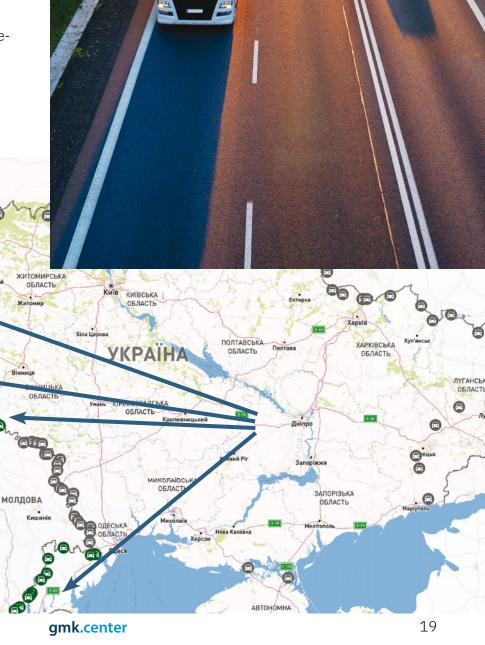
Middle

Congestion at checkpoints

Status of checkpoints

High

Closed



Actual capacity of some car border crossings

Countries	Cross-border point	Actual capacity, number of trucks per day
Dolond	Yagodin – Dorogusk	300
Poland	Rava-Ruska – Hrebenne	130
Hungary	Chop (Tysa) – Zahon	150
• Slovakia	Uzhgorod – Vyshne- Neemetske	300

+100%

growth in transportation costs by road since the beginning of the year

Most of the cargo goes through Poland, since this country is a transit point for delivery to most countries in northern and western Europe. Through Moldova and Romania cargoes go in the direction of Bulgaria, Turkiye and Serbia. Slovak and Hungarian checkpoints allow exports to Italy, Slovenia, Croatia, Austria and the Czech Republic. Trucks stay at checkpoints for 2 to 5 days, and the average delivery time to EU countries is 8-12 days.

For export, next checkpoints are mainly used: Yagodin – Dorogusk (Poland), Rava-Ruska – Hrebenne (Poland), Krakivets – Korchova (Poland), Sheghini – Medyka (Poland), Chop (Tysa) – Zahon (Hungary), Uzhgorod - Vyshne-Neemetske (Slovakia).

Ukrainian companies using road transport to export their products faced the following challenges during the war:

- increase in transportation costs by almost twice;
- reduction in the number of companies providing necessary logistics services. The biggest problems were in the beginning of the war, Ukrainian drivers could not go abroad (under martial law, men aged 18-60 are not allowed to leave Ukraine). However, the issue of truck drivers was subsequently resolved;
- the refusal of carriers to send a car for loading for an enterprise located near the war zone.





OF UKRAINE Export as a second with the second secon

GDP

9.5% contributed by the iron & steel sector to GDP of Ukraine in 2020

contribution of all supply chain including household spending by employees of iron & steel industry and its suppliers

530 thousand people employed in the iron & steel sector and related industries in 2020 steelmaker creates 4.1 jobs in other sectors

\$22.2 bln
the value
of iron & steel
exports in 2021
by the iron & steel

sector to export

of goods

29.4%

the value of CAPEX in the iron & steel in total CAPEX of industrial sectors

\$2.0 bln

38.0% of the total rail freight was from iron & steel

companies in 2021

Supply chain



37.4%
of the total freight
handled at Ukrainian
sea ports was from
iron & steel
companies in 2021



18.7%
the share of iron & steel industry in electricity consumption in Ukraine in 2021



8.8%
of machinery orders
in Ukraine
was made
by the iron & steel
sector in 2020



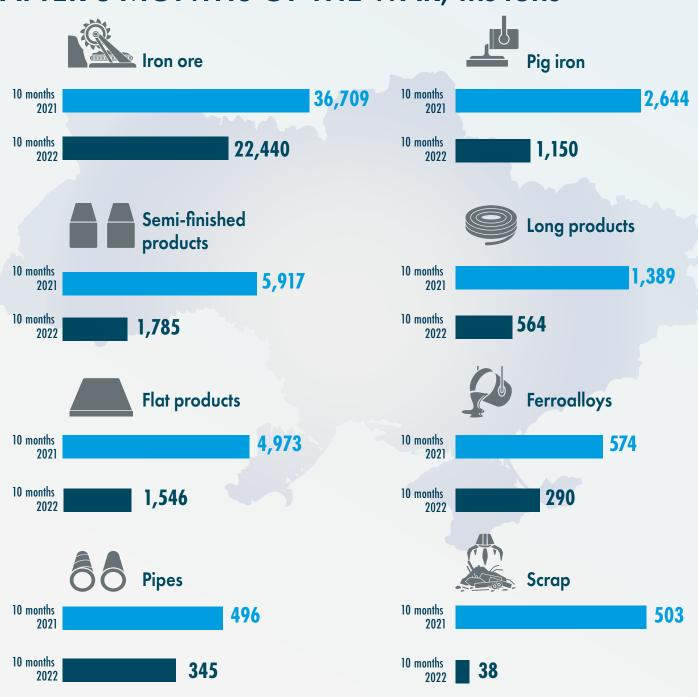
Regional development

38.4% the share of the iron & steel sector in GRP of iron & steel regions in 2020

gmk.center 21



IRON & STEEL EXPORT FROM UKRAINE AFTER 8 MONTHS OF THE WAR, ths tons



CONTACTS

GMK Center LLC

ID number: 42306047

Business address: 42-44 Shovkovychna Street,

Kyiv, 01024, Ukraine +380 67 402 67 27

CEO ______ Stanislav Zinchenko +380 67 402 67 27 s.zinchenko@gmk.center _____ Andrii Tarasenko a.tarasenko@gmk.center

GMK Center Analyst ______ Ph. D. Andrii Glushchenko a.glushchenko@gmk.center



